


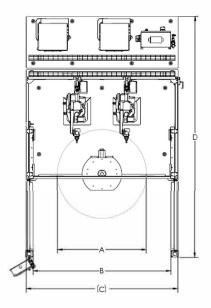
TekCel D2000 Automation

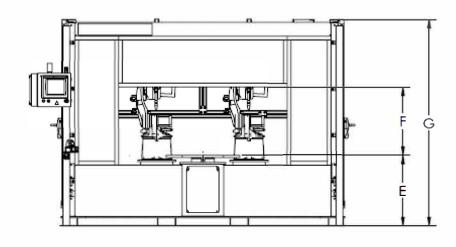


TranTek Systems pre-engineered automation cells are cost-effective and offer the following features and benefits:

- Common bases for ease of installation and start-up
- Work cell design is adaptable to multiple configurations and applications
- Available with tooling for a turn-key single source solution
- Pre-engineered for shorter lead-times
- Low investment cost
- PLC/HMI and other features of high technical content are included
- Safety PLC is standard
- Customer selectable component options in base price
- Compatible with all robot manufacturers
- Easy tool accessibility from rear entry doors
- Obstruction-free cell access with hidden cable routing
- Preconfigured PLC/HMI base programs for easy start-ups









CAPACITIES

Max Weight Total1300 pounds (590 kg)Max Weight Per Side500 pounds (227 kg)Index Time 180°2 seconds

WORK CELL DIMENSIONS

"A" - Dial Diameter
"B" - Front Opening Width
"C" - Overall Width
"D" - Overall Length
"E" - Dial Height
"F" - Opening Height
"G" - Overall Height
"90.08" (2288.0mm)

OPTIONAL FEATURES

Remote Access
For off-site support
Torch, reamer, power source, wire feeder & misc.

Light Hood
For vision applications
One or two



TRANTEK SYSTEMS 417 HUGHES DRIVE TRAVERSE CITY, MI 49696 PHONE: 231-946-6270

FAX: 231-946-3206

E-MAIL: INFO@TRANTEKYSTEMS.COM

TRANTEKSYSTEMS.COM

INCLUDED FEATURES	
Dial Indexer with Plate	Robot 7th axis controlled indexer
Light Curtains	25mm resolution cascadable
Cell Lighting	Industrial led light bars
Robot Riser	300 & 620mm height
Two Safety Gates	Solenoid locking with internal release with lock-out
Integrated Cell	Functionally programmed cell ready for tooling
Stack Light	3 color red, amber & green
Operator Runbar	Cycle start OPTO-Touch & E-Stop
PLC (Choice Of)	AB CompactLogix Safety Processor 5069 L320ERS2 Siemens SIMATIC S7-1500 F
HMI (Choice Of)	AB PanelView Plus 7-10" Siemens TP1200 Comfort Panel
Paint Color (Choice Of)	Any RAL color pallet Industrial enamel
Panel Color	Red, blue or charcoal 1/4" polymer
Viewable Windows	1/4" clear polycarbonate panel
PLC Main Panel	Low voltage control panel (24vdc)
Power Distribution Panel	High voltage control panel (120vac-480vac)
Quick Disconnect Tooling Features	Ethernet i/o available at tooling
FRL & Drip Leg	1/2" drip leg, filter regulator & lock-out