


# **TekCel D1000 Inspect Option**



TranTek Systems pre-engineered automation cells are cost-effective and offer the following features and benefits:

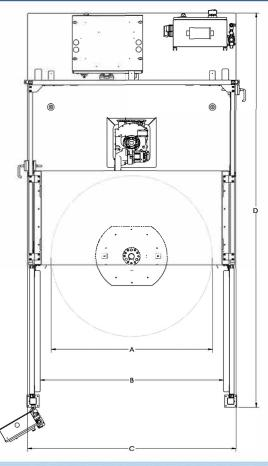
- Common bases for ease of installation and start-up
- Work cell design is adaptable to multiple configurations and applications
- Available with tooling for a turn-key single source solution
- Pre-engineered for shorter lead-times
- Low investment cost
- PLC/HMI and other features of high technical content are included
- Safety PLC is standard
- Customer selectable component options in base price
- Compatible with all robot manufacturers
- Easy tool accessibility from rear entry doors
- Obstruction-free cell access with hidden cable routing
- Preconfigured PLC/HMI base programs for easy start-ups



TRANTEK SYSTEMS 417 HUGHES DRIVE TRAVERSE CITY, MI 49696 PHONE: 231-946-6270 FAX: 231-946-3206 E-MAIL: INFO@TRANTEKSYSTEMS.COM TRANTEKSYSTEMS.COM

# Standard Specifications

## **D1000 Inspect Option**



### CAPACITIES

Max Weight Total	1300 pounds (590 kg)
Max Weight Per Side	500 pounds (227 kg)
Index Time 180°	2 seconds

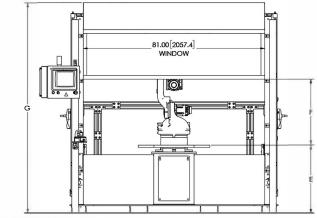
#### WORK CELL DIMENSIONS

"A" - Dial Diameter	72" (1829mm)
"B" - Front Opening Width	81.75" (2076.7mm)
"C" - Overall Width	93.00" (2362mm)
"D" - Overall Length	176.19" (4475.2mm)
"E" - Dial Height	30.55" (775.9mm)
"F" - Opening Height	29.45" (748.1mm)
"G" - Overall Height	94.13" (2390.8mm)
Ű	,

### OPTIONAL FEATURES Remote Access

 Remote Access
 For off-site support

 Weld Package(s)
 Torch, reamer, power source, wire feeder & misc.



# 

### INCLUDED FEATURES

Dial Indexer with Plate	Robot 7th axis controlled indexer
Light Curtains	25mm resolution cascadable
Cell Lighting	Industrial led light bars
Robot Riser	300-620mm height range (100mm increments)
Two Safety Gates	Solenoid locking with internal release with lock-out
Integrated Cell	Functionally programmed cell ready for tooling
Stack Light	3 color red, amber & green
Operator Runbar	Cycle start OPTO-Touch & E-Stop
PLC (Choice Of)	AB CompactLogix Safety Processor 5069 L310ERS2 Siemens SIMATIC S7-1500 F
HMI (Choice Of)	AB PanelView Plus 7-10" Siemens TP1200 Comfort Panel
Paint Color (Choice Of)	Any RAL color pallet industrial enamel
Panel Color	Red, blue or charcoal 1/4" polymer panel
Viewable Windows	1/4" clear polycarbonate panel
PLC Main Panel	Low voltage control panel (24vdc)
Power Distribution Panel	High voltage control panel (120vac-480vac)
Quick Disconnect Tooling Features	Ethernet I/O available at tooling
FRL & Drip Leg	1/2" drip leg, filter regulator & lock- out
Light Hood	For vision applications